


Nashua School District BOE Meeting 3/11/2024



Mayor Proposed Increase: 4%

FY24 Operating Budget: \$121,864,894

Increase: \$5,017,206 (Operating Budget x 4%)

Human Capital Contractual Obligations: approx. \$3,500,000

Federal Mandate: ELL Investment: 12-14 Positions - approx. \$840,000-\$980,000

Federal Mandate: Special Education: Absorb agency positions from ESSER - min

\$1,000,000





Work and experience of the committee over the past 1.5 years

Research and Data

Establish our

Consistency - 4 Person Teams, 6 Periods vs. 7 Periods Fewer transitions More equitable experience for all students

Period 1: (approx. 50 Min)	ELA	Period 1 (approx. 60 minutes)	ELA
Period 2	Math	Period 2	Math
Period 3	Literacy/Writing/ ELA/Reading/FL	Period 3	Science
Period 4	Science	Period 4	Social Studies
Period 5	Social Studies	Period 5	UA
Period 6	UA	Period 6	UA
Period 7	UA		


ELA Experience – MS ELA Steering Committee Recommendation


Commitment to the standards and best practices

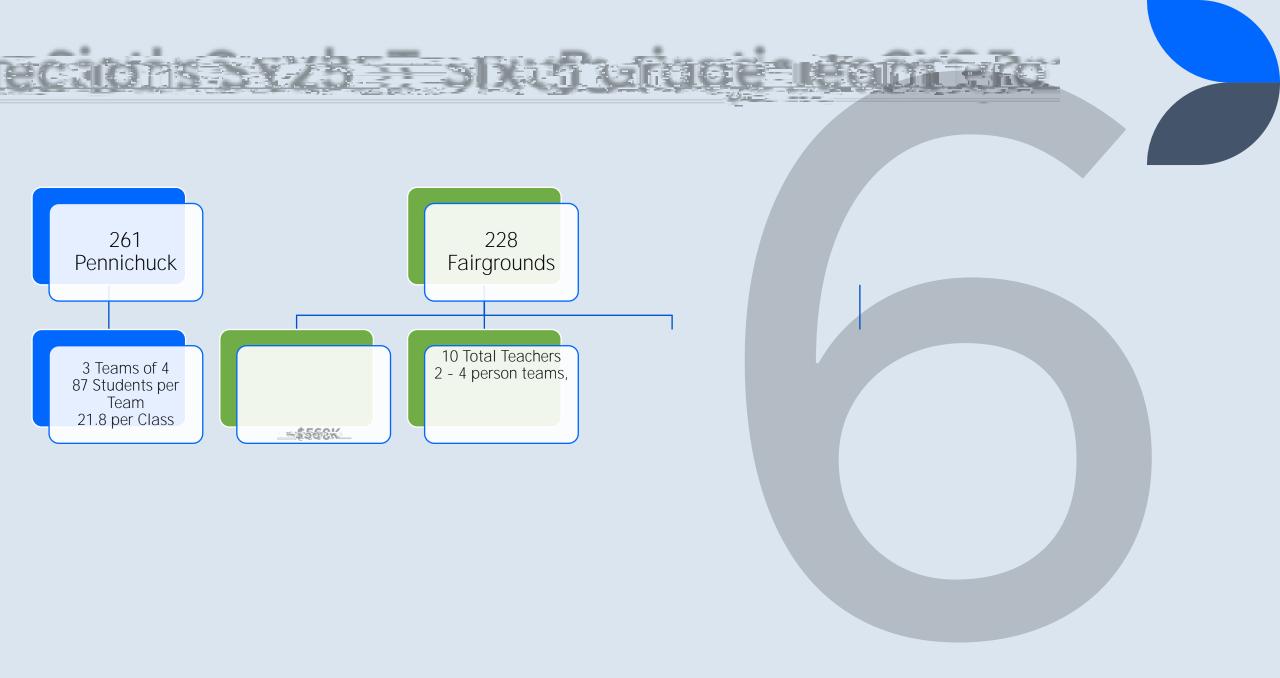
6 <sup>th</sup> Grade	261	228	228	
7 <sup>th</sup> Grade	221	210	215	
8 <sup>th</sup> Grade	235	200	226	

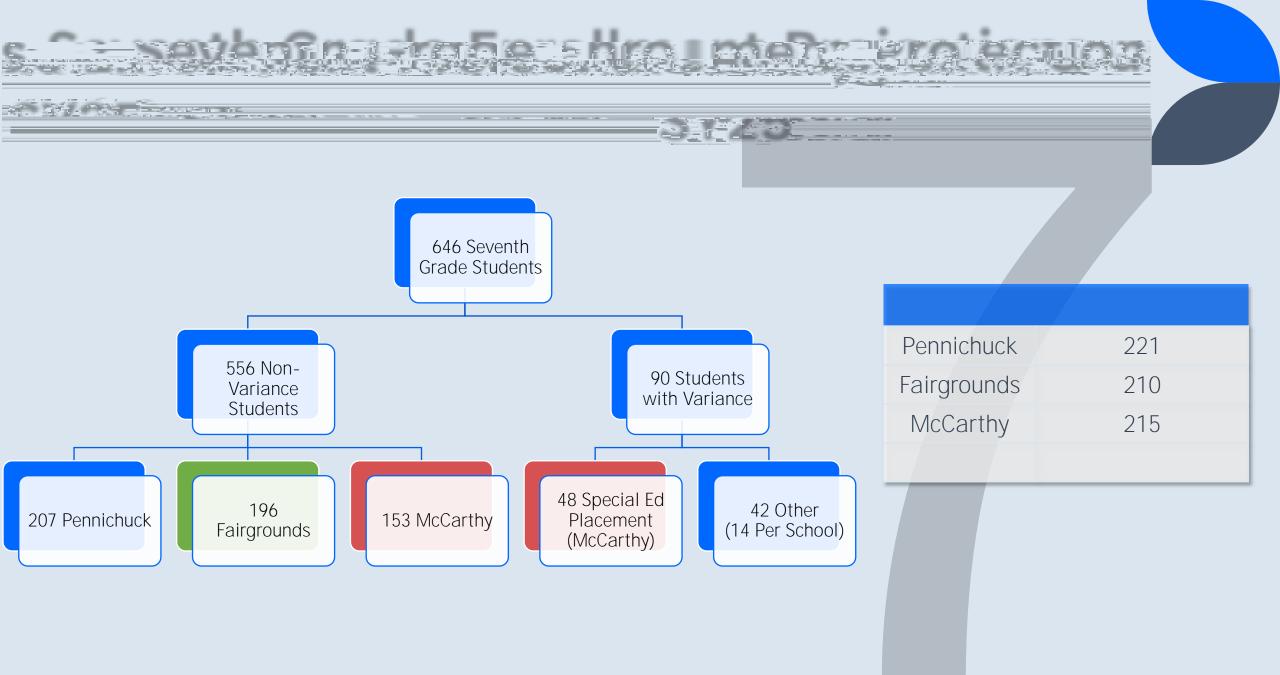
<sup>\*</sup>Projections are made with current enrollment figures from current 5<sup>th</sup>, 6<sup>th</sup>, and 7<sup>th</sup> grade students. Students without a variance, which represent 1,762 students, were assigned to a middle school per the recently approved boundaries. 112



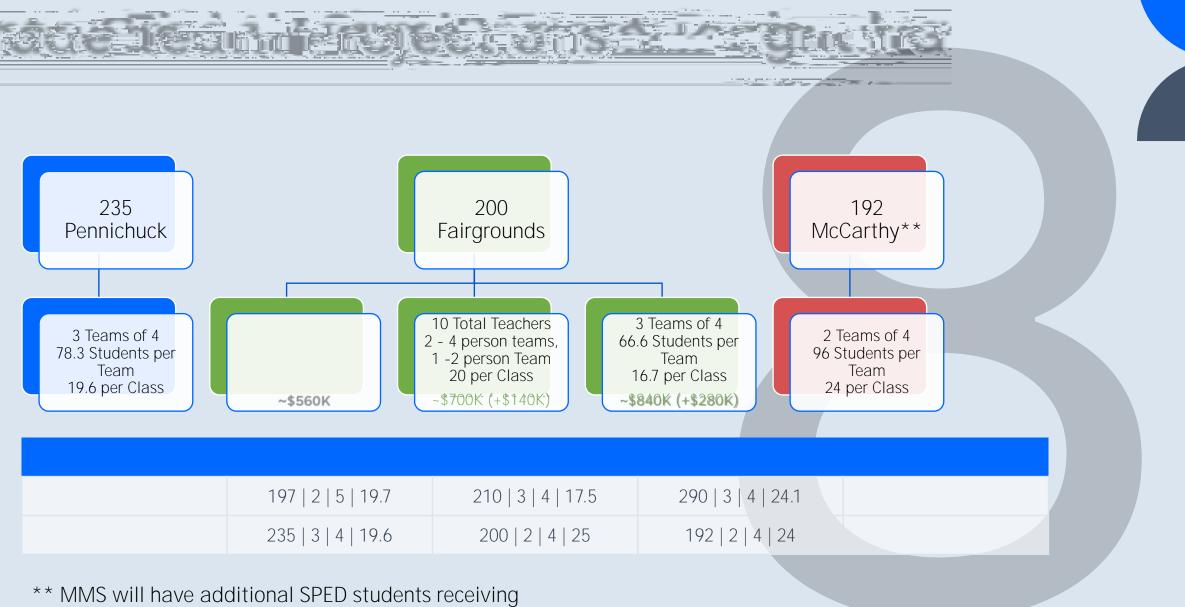








## 221 210 167 McCarthy\*\* Pennichuck Fairgrounds 10 Total Teachers 3 Teams of 4 3 Teams of 4 2 - 4 person teams, 1 -2 person Team 21 per Class 70 Students per 73.6 Students per Team Team 17.5 per Class 18.4 per Class --\$840K-(+\$280K)--++-\$700K (+\$140K) (-~\$560K



<sup>\*\*</sup> MMS will have additional SPED students receiving push in services that may impact some classes

